

Model: 7041

DocRev: 3

Application

Designed for public or employee access, this rugged and attractive kiosk is suitable for a wide variety of self-service applications such as: human resources, hospitality, tourism, government services, corporate intranets, healthcare self-help, industrial automation, and retail Point-of-Sale.

The unique interchangeable trim plates allow re-configuration for a wide variety of peripherals including telephone, card reader, vandal proof keyboards/trackball, receipt printer, full-size document printer, and customization for other peripherals.

This reconfiguration can be done at the factory when the kiosks are ordered, but also in the field as needs change. This secures your investment to meet future needs that you may not be able to define at the start of the project.

Features

- Doors open at the front allowing fast and easy maintenance access. No rear access required - so you can bolt-down in front of walls and posts.
- Durable steel construction.
- Peripherals include receipt printer, document printer, telephone, keyboard/trackball, card reader, and more.
- ADA compliant for wheelchair access.
- Wall-mount or counter-top mounting options.

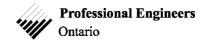




Description

The easy-to use design allows users to view presentations, videos and webpages, fill-out forms, make payments, print large volumes of receipts and full-size documents, make phone calls and navigate voice systems.

This kiosk incorporates years of experience to develop a system that looks great and is easy to maintain. Since maintenance costs of a large scale kiosk project can be high, it is essential that the design allow unobstructed access to components for replacement and servicing.





Model: 7041

DocRev: 3



easy access from front

The forward-opening doors present components to the maintenance technician for very easy access. The kiosk can be bolted securely to the floor, and there is no need to move the kiosk away from walls, or dismantle the main body of the kiosk to remove components for servicing.

In configurations where the is no public use keyboard, the bottom door can open forward providing technicians with a convenient work surface and maintenance keyboard.




Keyboard Options

The computer chassis is designed for an industry-standard Micro-ATX motherboard allowing excellent flexibility for advanced features and upgrades. It has space for full-height PCI add-on cards regular-size hard disks, and CD/DVD drive. There is ample space through the bottom door for customers to house their own PCs, routers, UPS, or other equipment. Since the top door itself is removable, there is also the time-saving option of doing a complete door swap containing newly configured components pre-tested and ready to run.

The kiosk is designed for durability and security in a public environment. The main body of the kiosk is manufactured out of powder-coated 14 gauge steel, with key-lock doors.







Model: 7041


DocRev: 3



Easy Maintenance of Bottom Components



Configure with or without a wide range of peripherals




Easy Maintenance of Top Components



Computer components mounted on a hinged bracket for easy access







Model: 7041

DocRev: 3

Specifications

Dimensions - Floor 24.25" wide x 18" deep x 53.75" high.

Mount Configuration

Dimensions - Wall 24.25" wide x 5.75" deep x 21.125" high.

or Counter Top Configuration

Material 14ga steel with baked on powder coat paint

Display 17" color display. Larger sizes available upon request.

Keyboard Full size, stainless steel, rugged, vandal proof, liquid proof

(sealed to IP 65), 63 key layout, full travel keys, trackball

with 2 mouse buttons.

Full-size Document

Printer

8.5" wide, thermal 4 or 8 in. dia rolls. Up to 1100 letter-size

sheets.

Receipt Printer 2" wide paper. High speed thermal with auto-cutter.

Telephone 18" vandal-proof cable, stainless steel keypad available,

auto-dial function available.

Motherboard Supports Industry-Standard MATX form factor.

Touchscreen Capacitive touch technology. 1/8" glass. Thicker glass and

other touch technologies available upon request.

Hard Disk Standard 3.5" size. Various capacities.

CD/DVD Drive Full-size 5" drive option.

Wheel Chair Access Complies with American Disability Act (allow space for

wheelchair approach from side).

Power Single grounded plug (115V/15A circuit). Overall power

consumption <400W typ.

Speakers 1 or 2 speaker, 16 ohm 1.5W.

